Introduction to the Level 2





Health and Social Care:

Practice (Adults) qualification

- a learner/student guide



Overview of the framework	
Complete Health and Social Care and Children's Care, Play, Learning and Development suite of qualifications 2020	
The Level 2 Health and Social Care: Practice (Adults) qualification	(
How can I be confident that this qualification is up-to-date and will be recognised by employers?	
Qualification structure	10
What is a unit?	1:
Some words and statements appear in bold – why is that?	12
Where can I find more information about each unit?	13
What subject areas will I learn about?	14
What do I have to do to achieve this qualification?	16
Employer engagement	18
How could my employer be engaged in my learning?	19
What might my journey through the qualification look like?	20
Step 1 – Pre-delivery	21
Which units will I complete?	22
What are credits?	22
Mandatory group	23
Optional group A	23

23

Optional group B

Step 2 – Learning Period	24
Readiness for assessment – demonstrating competence	2:
Step 3 – Summative Assessment Period	20
How will my qualification be assessed?	27
What will I have to do?	27
What additional evidence might I use?	28
Summary of assessment for Level 2 Health and Social Care: Practice (Adults) qualification	29
What is a reflective log?	30
What is a guided discussion?	33
Step 4 - Completion	34
What happens after my guided discussion?	34
What support is available to me?	35
Progression – what could the qualification lead to?	37
Progression into employment	3
Progression to Level 4 and 5	38
Progression to further learning	39
Progression across the wider sector	4:
Will employers outside of Wales recognise my qualification?	42
Funding	42
How do I like to learn - what is my 'preferred' learning style?	4:

Overview of the framework

From 2015-2016, Qualifications Wales conducted a review of all of the health and social care, and childcare qualifications that were fundable in Wales. Following the review, Qualifications Wales concluded that the vast number of qualifications available caused too much confusion for learners, parents/carers and employers.

Because of these findings, Qualifications Wales commissioned City & Guilds and WJEC (the Consortium) to develop a minimum of 19 qualifications designed to meet the evolving needs of the health and social care, and childcare sector (see illustration on page 5). We have worked closely with Qualifications Wales, Social Care Wales, Health Education and Improvement Wales and other sector bodies, tutors, teachers and workplace assessors to ensure that the new qualifications are innovative, fit for purpose and of the highest quality.

City & Guilds and WJEC are recognised Awarding Bodies. This means that we are approved by Qualifications Wales, and other bodies across the UK, to design, develop, deliver and award qualifications in line with specific conditions and regulations.

You can find out more about Qualifications Wales' review here: https://qualificationswales.org/english/qualifications/vocational-qualifications/sector-reviews/health-social-care-and-childcare/

Whether you are at school or sixth form college, in work or studying at college or with a work-based provider, the suite of new qualifications is designed to meet your needs. Available from Level 1 to Level 5, including a GCSE and GCE AS and A level, they provide opportunities for progression whether you are thinking about entering employment, seeking career progression or hoping to go to college or university.

Complete Health and Social Care and Children's Care, Play, Learning and Development suite of qualifications 2020

This student guide focuses on the Level 2 Health and Social Care: Practice (Adults) qualification. You must be at least 16 years old to complete this qualification. How the qualification fits within the new suite of qualifications is highlighted on the framework below. Please note that the Level 4 qualification titles are indicative and subject to change.



The Level 2 Health and Social Care: Practice (Adults) qualification

You are working towards the Level 2 Health and Social Care: Practice (Adults) qualification, which is designed for individuals working, or seeking to work, in health and social care settings. It will allow you to develop the knowledge and skills required for employment and/or career progression in health and social care organisations or settings. This qualification will develop your ability to practically support the health and social care needs of adults in a range of settings. It is practice-based and assesses your knowledge and practice through your work.

The **Level 2 Health and Social Care: Practice (Adults)** qualification will enable you to develop and demonstrate your knowledge, understanding, behaviours, skills and practice within a health and social care setting. In particular, you will be able to demonstrate that you:

- understand, and apply in practice, the principles and values which underpin health and social care
- understand, and apply in practice, person-centred approaches
- make a positive contribution to the health and social care sector through your own practice
- reflect on practice to continuously improve
- understand job roles and ways of working within the health and social care sector
- use literacy, numeracy and digital competency skills as appropriate within your role.

The knowledge, understanding and skills you are required to achieve within this qualification build on the content of the **Level 2 Health and Social Care: Core** qualification. It is strongly recommended that before undertaking this qualification you have completed or are currently undertaking the **Level 2 Health and Social Care: Core** qualification.

Please note that it is a requirement of Social Care Wales that an individual working within the health and social care sector will need both:

• the Level 2 Health and Social Care: Core qualification

and to work within specific job roles

• the Level 2 Health and Social Care: Practice (Adults) qualification

For more information on the requirements to work within the health and social care sector, please refer to Social Care Wales' website.

By the end of your qualification, you will also have gained the fundamental knowledge, understanding, behaviours, skills and practice you need to support progression on to further study or employment within the health and social care sector.

How can I be confident that this qualification is up-to-date and will be recognised by employers?

The content of the **Level 2 Health and Social Care: Practice (Adults)** qualification has been developed in partnership with the following organisations and individuals:

- Qualifications Wales
- Social Care Wales
- Health Education and Improvement Wales
- Tutors, teachers, assessors and other experts.

The content is informed and influenced by the All Wales Induction Framework (AWIF) for Health and Social Care. This structure and content will help you to become confident that you can demonstrate your knowledge, understanding, behaviours, skills and practice in the health and social care sector in Wales.

Health and social care employers may use the All Wales Induction Framework (AWIF) for Health and Social Care to inform their workplace induction programme and so completing the **Level 2 Health and Social Care: Practice (Adults)** qualification will help you to prepare for employment.

Learners who are currently employed will have already completed a formal induction and therefore may have a firm knowledge base that will support their learning. Tutors/Assessors will want to talk to you about what you already know and can do in order to avoid repeating learning unnecessarily; however, for certain roles within the sector you will have to complete the **Level 2 Health and Social Care: Core** qualification in order to register with Social Care Wales, for example domiciliary care workers from April 2020. Please visit the Social Care Wales website for further information on roles that require professional registration: https://socialcare.wales/registration.

It is likely that your school, college or work-based provider will be working closely with health and social care employers in your area and they will have developed a programme of study to ensure that all of the qualification requirements are fully met. Your learning may occur in a very structured environment, e.g. in a traditional classroom, or by a more blended approach that involves both classroom and online learning. Alternatively, you may be supported to learn 'on-the-job' and to undertake some self-directed study.

Whatever approach to learning is taken, we have provided some supportive resources that will help you along the way.

The qualification resources are available in Welsh and English. Please speak to your tutor/teacher/assessor about completing your qualification in Welsh. Support materials available online from Health and Care Learning Wales include:

- qualification handbook
- qualification delivery guide
- assessment pack.

Whether you are at school, college or being supported by a work-based provider it is likely that you will need to learn information that is new to you. How you learn can be influenced by a number of different factors, including what motivates you and what type of environment you need. Your tutor/teacher/assessor will want to work with you to find out how they can support you to learn effectively – this is often referred to as your 'preferred' learning style (see page 43 for more information about 'preferred' learning styles).



Qualification structure

The Level 2 Health and Social Care: Practice (Adults) qualification is made up of mandatory and optional units:

There is one unit within the mandatory group:

230 Supporting core practice in Health and Social Care (Adults)

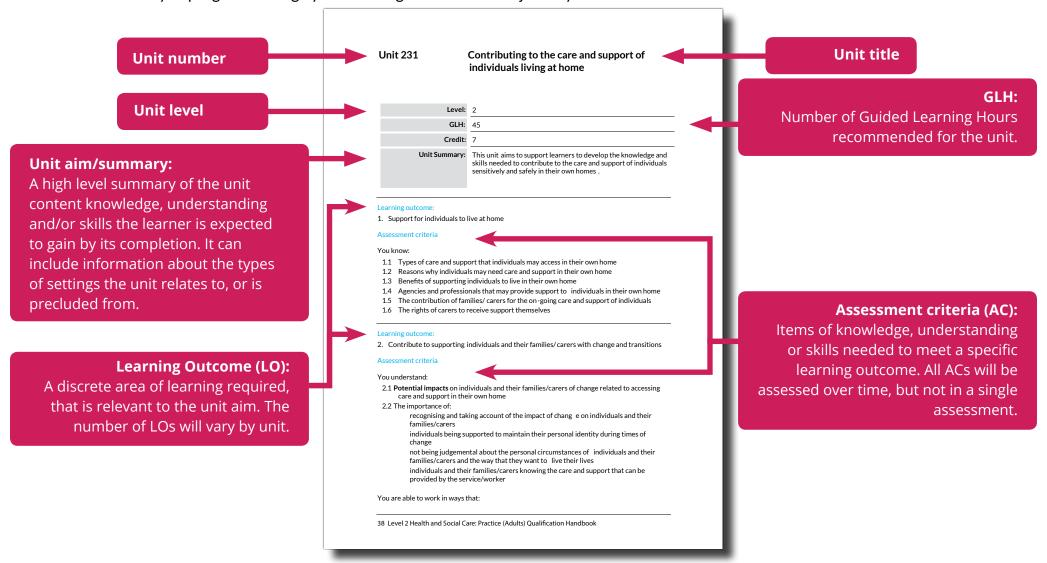
There are 2 groups of optional units, with 36 units in total. Group A has 11 units and group B has 25 units. You must choose at least 3 optional units, 2 of which must be from group A. Your chosen units must equate to at least 21 credits in total, 14 of which must be from group A.

The main assessment methods within this qualification will be through a series of structured tasks, a portfolio of evidence and an assessor led discussion. The assessment activities have been designed to allow for holistic evidence collection; this means that your evidence will be collected from real working situations that show you can work confidently and consistently across all aspects of the qualification on more than one occasion. They will support you to demonstrate your knowledge and skills across different units and learning outcomes within the same activity; this will reduce any repetition of assessment.

The tasks will require you to integrate your knowledge and skills in a way that reflects workplace and sector requirements to provide effective care and support. The assessment therefore focuses on ensuring the quality and consistency of your practice.

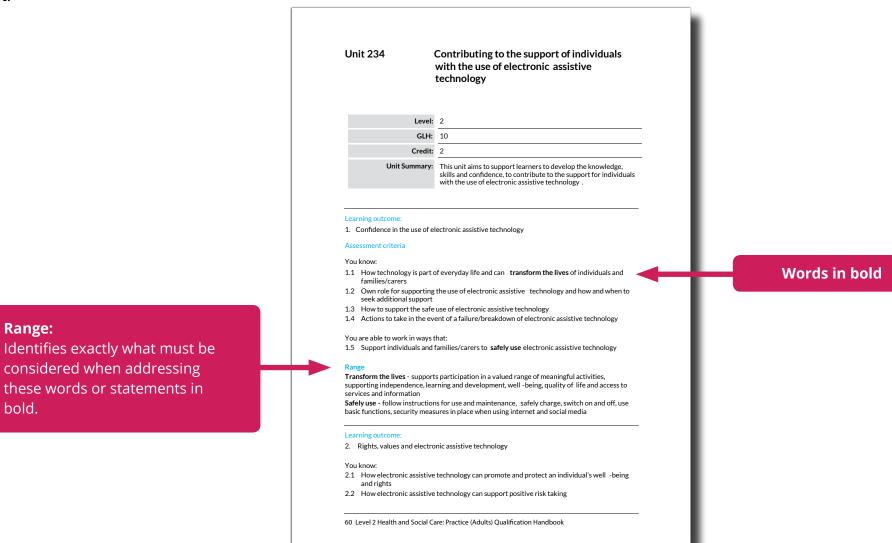
What is a unit?

All of the knowledge, understanding, behaviours, skills and practice required for this qualification are arranged in units – a bit like chapters in a book. The unit layout used in this qualification is illustrated below and we have identified some key aspects and language that you will become more and more familiar with as you progress through your learning and assessment journey.



Some words and statements appear in bold - why is that?

Within each unit you will notice that some words and statements are in **bold**. This means these are to be considered in a particular way or there is a certain definition or meaning that needs to be used. Further information relating to these words and statements can be found in the 'Range' section of the unit.



Range:

bold.

Where can I find more information about each unit?

At the end of every unit we have provided further guidance and your tutor/trainer/assessor will refer to these to guide their delivery of teaching, learning and assessment. The 'Guidance for Delivery' for unit 232 is illustrated below. You may find it useful to look at the 'Guidance for Delivery' of all of the units in this qualification. This can be found in the Qualification handbook.

Unit 232 Providing care and support for individuals living in care home settings **Supporting Information** Evidence requirements The evidence for this unit will be presented through the structured tasks. Guidance for any additional evidence that may be needed can be found in the assessment pack Guidance for delivery Delivery of this unit should incorporate and build on the core knowledge developed within the Level 2 Core qualification, and through the application of this knowledge in practice. demonstrated through the manda tory core practice unit. Aids, adaptations and equipment: electronic assistive technology, personalised communication support, adaptations to the environment, visual ai ds, hearing aids, mobility aids. Agreed plans for palliative and end of life care could include: Personal plans Advanced care plans Advanced directives Consequences for individuals if they are left for long periods without stimulation would include: Physical: Muscle waste Heart atrophies Blood pressure rises Increased risk of skin damage/pressure ulcers. Psychological: Listlessness and boredom Depression and lethargy Confusion Disorientation Loss of confidence and skills Different types of care home settings could include: Adult care homes Nursing homes Respite / short breaks 'Step up/step down' Factors that impact on communication to include: Sight loss Hearing loss Dementia

Level 2 Health and Social Care: Practice (Adults) Qualification Handbook

Physical and mental health Language Environment Relationships. Full and valued life to include Choice and control over both small day to day details and life-defining matters Social and economic well -being Engagement and participation in a valued range of meaningful activities and experiences Sexual relationships Sexual orientation and gender identity Social inclusion Relationships and friendships Community connections Access to primary and specialist healthcare Support for faith and cultural links and practices Managing finances. Health checks could include: Access to regular eye health, sight and hearing che cks Dietetic advice and support Access to podiatry and dentistry services GP access and medicines support Specialist mental health support Health promotion and reablement support. Health conditions commonly associated with aging: dementia, stroke, sensory loss, continence issues. Methods and approaches could include: Checking understanding with the individual Talking slowly and clearly without environmental distractions Using picture, photos, electronic devices, symbols or objects of reference to support Supporting the use of language of choice, including using interpreters Body language and non -verbal communication Sign language Other places: hospital (admission/discharge), own home, step up/ step down, care home to Personal plans¹ set out how the care of an individual will be provided. They are based on assessment information and care and support plans and will cover the personal wishes, aspirations and care and support needs of the individual. 1 Statutory guidance for service providers and responsible individuals on meeting service standard 50 Level 2 Health and Social Care: Practice (Adults) Qualification Handbook

What subject areas will I learn about?

Each of the units in the qualification includes areas of learning that link to each unit title. As illustrated above, these are presented in Learning Outcomes and Assessment Criteria. An overview of each group of units in the Level 2 Health and Social Care: Practice (Adults) qualification is provided below:

MANDATORY UNITS

Unit 230: Supporting core practice in Health and Social Care

The content of this unit reflects the underpinning values, behaviours and principles that should be observed and reflected in practice in all health and care activities that you engage in. This content builds on the underpinning knowledge developed in the Level 2 Health and Social Care: Core (Adults) qualification.

OPTIONAL GROUP A • Unit 231: Contributing to the care and support of individuals living at home Unit 232: Providing care and support for individuals living in care home settings Unit 233: Contributing to the support of individuals living with dementia Unit 234: Contributing to the support of individuals with the use of electronic assistive technology Unit 235: Contributing to the support of outcomes

OPTIONAL GROUP B

- Unit 237: Supporting adults living with diabetes mellitus
- Unit 209: Responding to anaphylactic reactions
- Unit 238: Introduction to breathlessness and asthma in adults
- Unit 239: Supporting individuals with management of continence
- Unit 212: Supporting individuals with moving and positioning
- Unit 240: Supporting individuals to maintain mobility and minimise the risk of falls
- Unit 241: Introduction to physiological measurements in adults
- Unit 214: Undertaking point of care testing
- Unit 215: Undertaking collection of specimens
- Unit 242: Supporting individuals with sensory loss
- Unit 243: Supporting food safety practice in health and social care settings
- Unit 244: Supporting individuals to manage pain and discomfort
- Unit 245: Undertaking peak expiratory flow rate (PEFR) readings
- Unit 246: Introduction to acute deterioration
- Unit 343: Providing support to adults living with epilepsy
- Unit 314: Undertaking capillary blood glucose monitoring
- Unit 344: Taking venous blood samples from adults
- Unit 345: Providing care for adults living with cancer
- Unit 346: Palliative and end of life care for adults
- Unit 350: Supporting the use of medication in social care settings
- Unit 353: Providing care to adults with indwelling urinary catheters
- Unit 354: Providing care and support for adults with Coronary Heart Disease (CHD)
- Unit 356: Supporting nutrition and hydration for individuals with special dietary requirements
- Unit 359: Providing care and support for adults with chronic respiratory conditions
- Unit 360: Providing support to individuals following a stroke

- individuals to achieve their reablement
- Unit 236: Contributing to the support of individuals who misuse substances
- Unit 338: Promoting support for individuals with a learning disability and/or autism
- Unit 339: Promoting positive approaches for behaviour support
- Unit 340: Supporting individuals living with mental ill-health
- Unit 341: Supporting individuals with a physical impairment
- Unit 342: Supporting individuals with an acquired brain injury

What do I have to do to achieve this qualification?

In order to achieve the **Level 2 Health and Social Care: Practice (Adults)** qualification you will need to:

- work closely with your tutor/teacher/assessor/workplace mentor/employer
- be prepared to learn about and experience new things related to working within health and social care
- prepare for and complete assessments there is more information about assessment on page 26.

What is a tutor/teacher?

A tutor/teacher may be allocated to you by your school, college or work-based provider. It is unlikely that they will be working solely with you, although this does happen occasionally. A tutor/teacher is someone who will support and guide you and will help you to learn about all of the important things that you need to know in order to work safely within health and social care settings. Your tutor/teacher will use learning resources and teaching techniques that are designed to help you to prepare for assessment.

What is an assessor?

An assessor is someone who is occupationally competent, which means that they have experience and expertise that is relevant to the Health and Social Care sector. An assessor may be allocated to you by your school, college or work-based provider. They will usually work with more than one learner but will normally assess each learner individually. Your assessor will support you to plan and prepare for assessment and they will be involved in making assessment decisions about how well you know and understand the fundamental knowledge we referred to above.

YOU WILL ALSO COME INTO CONTACT WITH OTHER KEY PEOPLE AS YOU WORK TOWARDS GAINING YOUR QUALIFICATIONS, INCLUDING THE INTERNAL QUALITY ASSURER AND WHEN YOU HAVE COMPLETED ALL OF YOUR ASSESSMENTS YOU MAY HAVE AN OPPORTUNITY TO MEET THE EXTERNAL QUALITY ASSURER.

What is an Internal Quality Assurer (IQA)?

An IQA will be identified by your school, college or work-based provider. Their main function is to manage a team of assessors in order to maintain the integrity of the programme or qualification being delivered. They achieve this by ensuring that quality standards are applied and that tutors/teachers/assessors correctly, fairly and consistently interpret, understand and apply the standards and requirements of the qualifications. They will be interested to understand how you have been supported through the process of gaining your qualification and so may arrange to speak with you before you have finished your programme of study.

What is an External Quality Assurer (EQA)?

An EQA is allocated by the **Awarding Body** and works with schools, colleges and work-based providers, and using a monitoring process they ensure that the highest quality learning and assessment process is in place. As part of their role, an EQA can work very closely with IQAs and will also connect with tutors/teachers/assessors/workplace mentors and during monitoring activities, they may ask to speak with individual learners. They are interested to hear about the learner experience and the quality of support you have received and so they use this information to help them decide if the school, college or work-based provider needs extra help and advice.

Employer engagement

In order to achieve the **Level 2 Health and Social Care: Practice (Adults)** qualification you must be working in a health and social care setting. This qualification provides opportunity for your employer to be very involved in your learning, development and progress throughout your qualification and this is something that should be strongly encouraged and supported.

What is a workplace mentor?

A workplace mentor may be assigned to you by your employer. They are not a mandatory requirement for this qualification, but some employers and providers recognise that they have an important role in workplace learning and assessment. A workplace mentor will help you to make connections between what you may learn in the classroom and how this applies in the world of work. They may also help you to identify and make the best use of any opportunities for learning that occur when you are 'on-the-job'.

I am not employed, can I still complete this qualification?

If you are not currently employed it is highly recommended that you complete the **Level 2 Health and Social Care: Principles and Contexts** qualification. The Principles and Contexts qualification requires learners to undertake a minimum of 10 days of sector engagement, of which at least 5 days (30 hours) must be spent undertaking a work placement.

How could my employer be engaged in my learning?

Step 1 - Pre-delivery

- Initial registration and unit selection
 - Supports you to understand the unit options available and helps you to select units that will be most relevant to your role/ongoing career.

Step 2 - Learning Period

- Formal learning period
 - Supports you through the process of on-the-job learning and training. Ensures that you are supported through 'normal' workplace monitoring and CPD activities, e.g. attending regular 1-to-1s/supervision, updating reflective logs, which is a mandatory requirement for assessment.
- Gateway to summative assessment observations
 - Your manager could liaise with the assessor to determine the point when you are deemed ready for formative assessment.
 - Your assessor will carry out a minimum of two formative assessments to inform the 'readiness for assessment' decision.
 - Discussion with you regarding the outcome of your formative observations and confirms your readiness for assessment.

Step 3 - Assessment period

- Prior to assessment
 - Your manager may meet with your assessor to confirm and clarify, if needed, their understanding of assessment requirements, including mapping of outcomes and process expectations.
- Initial Candidate checkpoint meeting prior to assessment
 - You might meet with your manager to discuss and plan your summative assessment plans and timeline.
 - Conduct agreed workplace activities on an ongoing basis throughout the assessment period, e.g. regular progress meetings.
 - Seek support from your manager to help you to identify the best evidence for your portfolio and reflective log.
- Planning meeting for assessment
 - Ask your manager to review your final plans and sign off relevant paperwork.

Step 4 - Completion

- Confirmation of decision
 - Your assessor will meet with your manager to inform them of the assessment outcome.

What might my journey through the qualification look like?

Step 1 - Pre-delivery

- Completion of the **Health and Social Care: Core** not every learner will complete the Core but doing so may be useful for progression.
- Initial registration and optional unit selection.

Step 2 - Learning Period

- Formal learning period this could include learning on-the-job, independent study, classroom-based activities.
- Minimum of two formal formative assessor observations.

Following the completion of observations, you will discuss and agree with your manager and assessor your readiness for assessment.

Step 3 - Assessment period

- Initial Candidate checkpoint meeting prior to assessment this will be with your assessor and manager.
- Task A (ongoing day-to-day activities) see page 23 for more information about the reflective log.
- Task B (plan four care and support activities).
- Planning meeting for assessment this will be with your assessor and manager.
- Task C (set-up and implementation of each care and support activity).
- Task D (reflective review of each care and support activity).

 Tasks B, C and D must be completed for four opportunities/experiences this could mean a minimum of four summative assessment observations.
- Submit your completed portfolio and reflective log to your assessor.
- Task E (15-20 minute assessor-led discussion).
- Final assessment decision is made.

Step 4 - Completion

• Confirmation of decision.

After your assessor-led discussion, your assessor will evaluate all the evidence from all tasks to judge whether the evidence is sufficient to award the qualification. If there is insufficient evidence in any area, you will be supported to provide additional evidence.

Step 1 - Pre-delivery

Completion of the Health and Social Care: Core

It is strongly recommended before undertaking this qualification you have completed, or are currently undertaking, the Level 2 Health and Social Care: Core qualification.

Initial registration and unit selection

You will discuss options available for completion of the qualification with your manager and assessor, e.g. optional unit selection.

You will complete an initial assessment before you start your programme to identify:

- whether you have any specific training needs
- support and guidance you may need when working towards your qualification
- any units you have already completed, or credit you have accumulated, which is relevant to the qualification
- the appropriate type and level of qualification.

It is recommended that centres provide an induction programme so that you fully understand the requirements of the qualification, your responsibilities as a learner, and the responsibilities of the centre. This information may be recorded on a learning contract. It is really beneficial for your manager to participate in, or contribute to, this discussion.

Which units will I complete?

To achieve the **Level 2 Health and Social Care: Practice (Adults)** qualification you must achieve a **minimum** of 35 credits in total:

- 14 credits must be achieved from the mandatory group
- a minimum of 14 credits must be achieved from optional group A
- the balance of 7 credits can be achieved from units in optional groups A or B.

The **minimum** guided learning hours requirement for this qualification is 175.

It is really beneficial for your manager to participate in this selection process. Speak to your manager about which optional units are the best fit for your role in the setting and for their vision of the services provided.

What are credits?

We have awarded a credit value to each unit; these values can be found in the qualification handbook. The credits awarded to a unit reflect the level and volume of knowledge, understanding, behaviours, skills and practice which will be achieved through completion of the unit.

e.g. Unit 234, Contributing to the support of individuals with the use of electronic assistive technology has been awarded 2 credits.

Unit 342, Supporting individuals with an acquired brain injury has been awarded 8 credits.

Mandatory group

There is one mandatory unit which you must complete: Unit 230 Supporting core practice in Health and Social Care (Adults).

Unit 230 is designed to reflect the practical and technical skills needed to apply in practice the knowledge and understanding of the **Level 2 Health** and **Social Care: Core** qualification. The assessment of unit 230 is a feature of both the formative and summative process and a fundamental part of the qualification.

Optional group A

There are 11 units in this group and you must achieve at least 14 credits. You should select the units which are the most relevant to your current working circumstances.

These units focus on working with specific groups of adults within various health and social care settings/services. Unit 231 looks at individuals living at home, while Unit 232 is about supporting individuals who are living in a care home setting. Unit 233 is about supporting individuals living with dementia, while Unit 236 is about supporting individuals whose lives are impacted by substance misuse, and Unit 338 is about supporting individuals with a learning disability and/or autism.

To complete a unit in this group you must be supporting individuals who are using relevant services, either at home or in their community. You must choose **at least** 2 units from this group; you should speak to your manager and discuss the suitability of the units you are considering.

Optional group B

There are 25 units in group B. A number of units are relevant to specific health care provision within the community and, in some instances, will be more relevant to those working as health care support workers. Units in this group all require practical based assessment and therefore you must only select units for which you can develop and demonstrate competence; you should discuss this with your manager and assessor and only select the units that are most appropriate for you in your current role.

Step 2 - Learning Period

Formal learning period

You will undertake on-the-job learning and training; and ongoing formative assessment.

Gateway to summative assessment – observations

You will be observed in practice by your assessor on a minimum of two formal occasions.

Following the completion of observations, you will discuss and agree with your manager and assessor your readiness for assessment.

In advance of the learning period, your manager and assessor will discuss the anticipated timeframe required to prepare you to be 'assessment-ready'; this will include identifying types of ongoing evidence that your manager can use to identify the progress being made by you, and that will promote confidence in your 'readiness'.

During the first early months of your qualification you will be learning the skills and consolidating the knowledge required to demonstrate your competence and readiness for assessment. This learning may take place both in the classroom and work setting, following a plan agreed by your manager and assessor. If you have regular conversations with your manager – such as 1-to-1s, supervision, team meetings etc. – these could be a useful time for you to discuss with your manager your learning journey, progress and any support you feel you need. If recorded, these conversations could also be included in your portfolio of evidence.

You must demonstrate your competence and confidence in mandatory Unit 230, the content of which reflects the underpinning values, behaviours and principles that should be observed and reflected in practice in all health and social care activities that learners engage in, and which builds on the underpinning knowledge developed in the **Level 2 Health and Social Care**: **Core**. It is not until you have demonstrated your competence in this unit that assessment will begin for the remainder of the qualification.

Readiness for assessment - demonstrating competence

It is important that you are only put forward for assessment purposes when there is confidence from both your manager and assessor that you are sufficiently competent to be able to successfully complete the assessment. This should be at a point following the majority of learning delivery and following a programme of ongoing and formative assessment.

- 1. Check-point meeting between assessor and manager to check you are on track and make arrangements for observation.
 - Following this meeting you will have a discussion with your assessor and manager to confirm you agree with their decision.
- 2. Your assessor will complete at least two formative observations.
 - During these observations you will demonstrate your competence and confidence in mandatory Unit 230.
- 3. You will have a discussion with your assessor and manager to discuss the outcome of your observations and your readiness for assessment.

Once all parties - you, your manager and assessor - are confident that you are ready, summative assessment will commence.

Step 3 - Summative Assessment Period

Initial Candidate checkpoint meeting prior to assessment

You will attend an initial checkpoint meeting to:

- understand the assessment to be completed
- determine requirements and conditions for Task A (i.e. how portfolio will be kept; role of reflective log)
- discuss and agree timeframe for opportunities to discuss your progress and have planning meetings.
 - Task A ongoing day-to-day activities

Keep a reflective log and produce a portfolio of evidence – ongoing over the whole period of assessment

- Task B plan four care and support activities
 - Planning meeting for assessment

Attend the planning meeting with your manager to confirm:

- achievability of plans
- agree resources required
- complete the 'candidate planning form'.
- Task C set-up and implementation of each care and support activity

Complete each of the four planned care and support activities, following your agreed plan, while being observed by your assessor.

Task D – reflective review of each care and support activity

Complete a reflective review of each of your four care and support activities.

Tasks B, C and D must be completed for four opportunities/experiences – this could mean four summative assessment observations.

Completion of assessment tasks A – D

Once you confirm and agree with your manager that all assessment activity has been undertaken, submit your completed portfolio and reflective log.

- Task E 15-20 minute assessor-led discussion
 - Final assessment decision is made

How will my qualification be assessed?

Level 2 Health and Social Care: Practice (Adults) qualification is assessed holistically, which means that your evidence will be collected from real working situations that show you can work confidently and consistently across all aspects of the qualification on more than one occasion. Once it is agreed, between you, your assessor and your manager that you are ready to be assessed, you will begin to prepare for your final assessment. This consists of:

- a set of structured tasks
- a portfolio of evidence
- assessor-led discussion.

What will I have to do?

Over at least a 6-month period, you will work with the individuals who you care for and support to gather evidence to complete your chosen units. You will need to show how you use your knowledge and practical skills to contribute to the support of their health and well-being.

You will follow the normal policies and procedures operating in your organisation/setting, demonstrating the key principles, values and behaviours that underpin the care of individuals within the health and social care sector.

You will be expected to complete a **reflective log** regularly over the period, reflecting on your practice while working with the individuals who you support in your role, and identifying any of your own development needs to discuss further with your manager/assessor. You will also be required to keep a **portfolio of evidence** during the assessment period. Your assessor and manager will support you to collect any relevant evidence.

During the minimum 6-month period you will also be required to plan, implement and review four plans that show how you will contribute to the support of individuals who you work with in your role, or contribute to the support of the personal plans of individuals who you care for and support. Each of the four plans should have a different focus and reflect the scope of your role and how you contribute to supporting the health and well-being of individuals. Your assessor will observe you on a minimum of four occasions and may ask you questions about your practice.

Once your assessor and manager confirm that all practical assessment activity has been undertaken and achieved, your portfolio and reflective log will be submitted for assessment by your assessor. Your assessor has been trained to mark work in a particular way and they will follow guidance that has been provided by the **Awarding Body**. This will help to ensure that the process is fair and reliable. This process will be checked by the Internal Quality Assurer (IQA) and by the External Quality Assurer (EQA).

You will have a final discussion with the assessor to provide them with the opportunity to ask any further questions on areas where they feel there was insufficient evidence.

The assessor will assess all the evidence from all tasks to judge whether the evidence is sufficient to award the qualification.

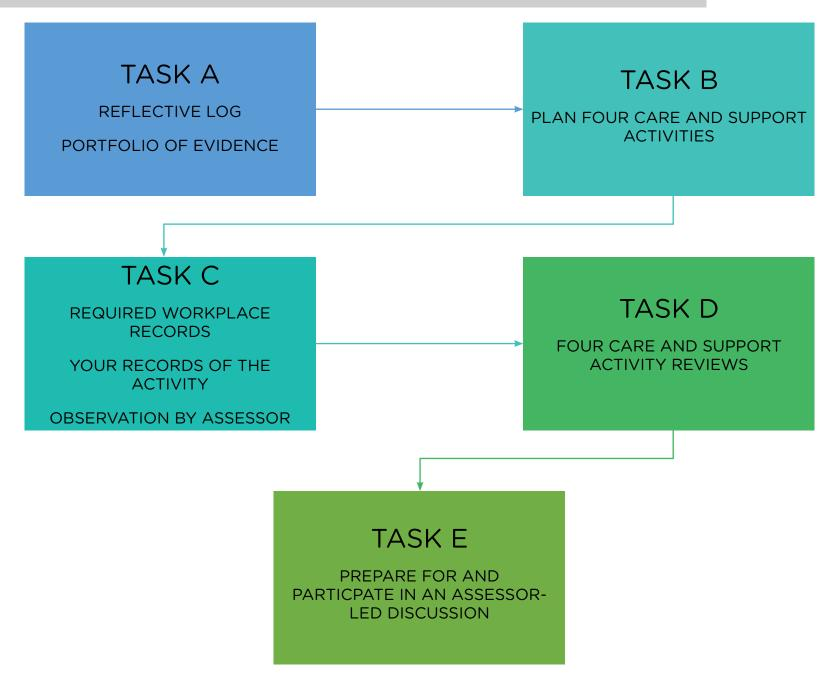
What additional evidence might I use?

Additional evidence will be gathered through normal workplace processes, including witness testimony from your employer or workplace mentor.

- Expert witnesses
- Witness testimonies
- Work products
- Candidate/reflective accounts

- Questions
- Case studies
- Completed SCW workbooks
- Simulated assessments.

Summary of assessment for Level 2 Health and Social Care: Practice (Adults) qualification



What is a reflective log?

Your reflective log is a critical piece of evidence in completing your **Level 2 Health and Social Care: Practice (Adults)** qualification. This is a written piece of evidence whereby you reflect on your practice while working with individuals who you support in your role, and identify any of your own development needs to discuss further with your manager/assessor.

This log is more than a diary and will contain more than a record of events, it will also contain self-reflection, critical analysis and detailed reviews of what you have achieved, what has gone well, or less well, and your thoughts and feelings on how to develop and improve in practice. It is also an opportunity for you to showcase that you know and understand the concepts, approaches, policy and legislation that underpins high quality, personcentred and rights-based practice.

Your manager is encouraged to support you to complete this log using different styles of reflective log, supporting you to identify and use a format that best reflects your learning style. Your manager should be sure that you understand what you need to do and by when, and that you need to add explanations showing understanding during your written work. They should also ensure that you are not led or told what to do in a way that prevents you from being able to show your own independent decision making and practice.

Reflection is an ongoing process of immense value and importance, and as such, you should update your log regularly throughout the period between progress meetings. Your log will be the subject of discussion during progress meetings and will enable your assessor and manager to more fully support your learning, determine confidence and knowledge, as well as your readiness for assessment.

There are various models of reflection which you can use for your **Level 2 Health and Social Care: Practice (Adults)** reflective log; however, it is recommended that you follow Rachel Rayner's model 'Head, Heart, Tummy, Toes'.

This model will guide you in the different elements and layers required in a good reflection, thereby ensuring that you include the necessary detail, analysis and reflection within all of your entries.

HAIR-RAISING MOMENTS

What were the moments that made you think "wow"? What surprised you? i.e. the things that shocked you; that you were not expecting? What gave you goose-bumps?

TUMMY-SINKING MOMENTS

What are the moments you think did not go as hoped? What, if anything, gave you the "sinking feeling"? i.e. what might you do differently next time?

HEART-WARMING MOMENTS

What went well? What made you feel good about what you did? What should you be proud of?

TOE-CURLING MOMENTS

What were the moments that made you feel uncomfortable?

What is a guided discussion?

The final assessment activity that you need to complete is a formal discussion with your assessor. This assessment will be developed to support your assessor to confirm or consolidate any gaps in your evidence; or to add an extra layer of confidence, particularly around any knowledge aspects that may not have been fully seen or explored through your practice observations.

The discussion should form a small part of the overall assessment; if your assessor finds that the evidence to be collected within this element is disproportionately heavy, they will review this and ask you to provide alternative evidence.

Your assessor will use the discussion to ask you questions on areas they have identified as having insufficient evidence within your portfolio and tasks. Your assessor may have identified these deficits at an earlier stage in the assessment process, e.g. during the initial planning and mapping of outcomes, or as evidence is not witnessed during ongoing observation and assessment; or may do so when reviewing the final submitted evidence prior to the discussion.

Prior to the discussion

The assessor will plan the structure of the discussion, i.e. consider the outcomes to be reviewed and the range of questions to ask you. You will not be asked to prepare anything specific for the discussion and the assessor will ensure that questions are clear and that sufficient relevant context is given if the question is asked on an aspect of observed practice to allow you to recall the event.

Introducing the discussion

It is important that you are at ease at the beginning of the assessment and before collection of evidence begins. This is to enable an accurate assessment of your application of the standards by minimising the extent to which your performance may be hindered by anxiety. Your assessor will take all reasonable steps to ensure this, including:

- introducing themselves and explaining their role in the process
- summarising the purpose and structure of the discussion
- emphasising that the confidentiality of their assessment will be maintained
- asking you if you have any questions before beginning the assessment.

During the discussion

Your assessor will make notes to capture your responses. The discussion should feel as natural as possible, utilising open questions to allow you to dominate the conversation. It is expected that the assessor will use a number of techniques to ensure the assessment remains focused and effective. These may include:

- Using follow up questions where necessary to probe for more information or to clarify points, questions such as 'How did you know that?' 'What method did you use to arrive at that conclusion?'
- Providing summaries of points covered to ensure they have understood and recorded candidate evidence accurately.

Following the discussion

Your assessor will complete the Discussion Recording Form confirming whether the key outcome areas to be met have now been sufficiently evidenced.

Timings

As the discussion is based on confirming and consolidating evidence, it is not expected to last more than 15-20 minutes in total.

Retention of evidence

It is permitted for the assessor to digitally record the discussion to support the assessment process, e.g. to use as a post-review tool, or to support the capturing of notes that may be difficult to fully take during the discussion. If the assessor plans to record the discussion digitally, this must be discussed and agreed with you prior to the discussion starting.

Step 4 - Completion

Confirmation of decision

You are informed of the assessment outcome.

If the assessment has not been achieved, the reasons for this outcome are outlined and feedback given on what needs to be done next.

What happens after my guided discussion?

Assessment and feedback should take place within 2 weeks of submission of the completed assessment. If the evidence is judged to be insufficient, and your assessor is not satisfied that a pass outcome can be awarded, they will explain to you and your manager the reasons for the outcome, what else is needed and a timeframe for submitting further evidence.

Resubmission

If you are required to submit further evidence, appropriate feedback and support must be provided to enable you to resubmit. If you do not meet the appropriate learning outcomes required in the subsequent resubmission, the centre should arrange additional support for you, or you have a right to appeal the decision.

How do I get my certificate?

Once everyone (you, your manager and assessor) agrees that all of the tasks have been completed to meet the requirements of the qualification, the Awarding Body will perform a number of their own checks to ensure quality. Your evidence will be internally verified by an Internal Quality Assurer (IQA) identified by your school, college or work-based provider; and will be available for external verification by an External Quality Assurer (EQA) allocated by the Awarding Body. If everyone agrees with your assessor's decision, then your certificate will be issued.

What support is available to me?

You may be able to apply for extra support during your period of study and assessment. You will need to meet certain criteria and the process can take some time to organise, so make sure you speak with your tutor/teacher/trainer or assessor as soon as you can so that they can make arrangements. Not every application for additional support is successful and you may be asked for specific evidence to help make the right decision.

REMEMBER – Before taking an assessment it is important to be confident that you are ready and your tutor/teacher/assessor will help you to recognise when you have reached this point. Through the learning period you should have opportunities to practice working with adults within a health and care setting. Check out the learning resources on the following websites:

Health and Care Learning Wales:

https://www.healthandcarelearning.wales/resources/

Social Care Wales:

https://socialcare.wales/learning-and-development/all-wales-induction-framework-for-health-and-social-care https://socialcare.wales/hub/home

How can I prepare for my assessments? You should start preparing for your assessments as soon as you start your qualification. The sooner you start a good habit to studying, the less stressful you will find it. Successful studying requires good organisational and time management skills, but you also need to be realistic. If you are working as well as attending school or college, or you are completing a work-based programme such as an apprenticeship, you will need to plan in study time. Be proud that you are studying and let your friends and family/carers know that you will need and expect their support.

Some people find it easier and more effective to study first thing in the morning, others prefer later in the day, but regardless of the time of day, studying is much easier and more successful if you have a quiet and comfortable space that is bright and airy and includes somewhere to write and read.

There are lots of resources available on the following websites which will help you to study:

SOCIAL CARE WALES INDUCTION WORKBOOKS

https://socialcare.wales/learning-and-development/all-wales-induction-framework-for-health-and-social-care

DIGITAL LEARNING RESOURCES

https://www.healthandcarelearning.wales/resources/

https://socialcare.wales/hub/home

There are many tools and props that can help you study:

- writing with colourful pens can help you to spot key words or phrases when you are revising
- summarising your notes can help you to organise your learning and reduce repetition
- work with others in small groups sharing knowledge and understanding and testing each other is really worthwhile
- take regular breaks fresh air and exercise can give you an energy boost and help to keep your mind focused
- have a break from social media, put your phone on silent or, better yet, turn it off.

REMEMBER that you cannot study well if you are tired, too stressed or in a rush. Planning and determination are the key!

Progression - what could the qualification lead to?

Progression into employment

As outlined above, the content of **Level 2 Health and Social Care: Practice (Adults)** qualification is informed and influenced by the All Wales Induction Framework (AWIF) for Health and Social Care.

LEARNERS ARE STRONGLY ENCOURAGED TO COMPLETE THE CORE QUALIFICATION PRIOR TO, OR ALONGSIDE, OTHER HEALTH AND SOCIAL CARE QUALIFICATIONS IN THIS SUITE AS THIS WILL BE A REQUIREMENT FOR PRACTICE SET BY SOCIAL CARE WALES.

Once in work, there may be further opportunities to progress to Level 3 roles or, once you gain more experience and confidence, to develop your leadership and management potential. The following Level 3 qualification is designed to build on the knowledge, understanding and skills you will have developed at Level 2:

LEVEL 3 HEALTH AND SOCIAL CARE: PRACTICE (ADULTS)

This qualification is practice-based and assesses learners' knowledge and competence to practice in employment. It provides the opportunity to enrich knowledge and skills, using both mandatory content and optional units in adult focused settings, such as domiciliary support services, residential care and learning disability provision.

Progression to Level 4 and 5

The following **Level 4 and Level 5 qualifications** will help you to progress in your health and social care career and have been designed to support the development of knowledge, understanding and skills needed to **lead and manage services**.

Before progressing to Level 4 you will have already gained substantial experience at Level 3 and the qualifications below will support you to either focus on a particular aspect of practice or will help you to extend your knowledge, understanding and skills required to lead and manage provision in the health and social care sector.

SPECIALISM (AVAILABLE SEPTEMBER 2020)

This qualification is designed to enrich and extend knowledge, understanding and skills relating to a focused area of practice. You will be able to choose in which area you are most interested, but this must be relevant to the type of services you are providing. You must be in employment to complete this qualification.

LEVEL 4 PREPARING FOR LEADERSHIP AND MANAGEMENT IN HEALTH AND SOCIAL CARE (AVAILABLE SEPTEMBER 2020)

This qualification is designed to provide insight into key theories and models of leadership and management. You must complete this qualification before you can progress to the Level 5 that is required to manage services in some parts of the health and social care sector.



LEVEL 5 LEADERSHIP AND MANAGEMENT OF HEALTH AND SOCIAL CARE: PRACTICE (AVAILABLE SEPTEMBER 2020)

This qualification will build on what you learnt at Level 4 and provides the opportunity for your knowledge, understanding and skills to be assessed. In order to successfully complete the qualification you must be working at Level 5 and able to show that you have become a competent leader and manager. In some parts of the health and social care sector it is a requirement to hold a recognised Level 5 qualification. The Level 5 Leadership and Management of Health and Social Care: Practice is a recognised qualification.

Progression to further learning

If you are not thinking about employment at the moment and prefer to continue your learning at Level 3, the following qualification will be available from September 2020 and will replace current A Level and other Level 3 vocationally related qualifications in health and social care.

LEVEL 3 HEALTH AND SOCIAL CARE: PRINCIPLES AND CONTEXTS

This qualification is knowledge-based and is designed for post-16 learners who want to develop a breadth and depth of knowledge related to the health and social care sector.

The qualification can also be taken alongside the Advanced GCE and Advanced Subsidiary GCE in Health and Social Care, and Childcare.

It will be knowledge-based and will cover the underpinning knowledge, understanding and skills required by the healthcare and social care sectors, providing a broad basis for further and/or higher education or employment within the sectors.

Learners completing the **Level 3 Health and Social Care: Principles and Contexts** qualification alongside other Level 3 qualifications, including GCE, could progress to higher education courses in areas including:

- health
- social care
- childcare
- speech and language therapy

- psychology
- nursing and midwifery
- occupational therapy.

During year 2, learners will have the opportunity to undertake an optional work placement that is assessed. This is not intended to confirm occupational competence at Level 3 which can only be achieved via the Level 3 Health and Social Care: Practice (Adults) qualification or the Level 3 Health and Social Care: Practice (Children & Young People) qualification.

Whilst the Level 3 qualifications listed above will attract UCAS points, universities are free to set their own entry criteria for graduate and undergraduate programmes. These can vary from university to university and may include a requirement to also hold specific GCSEs, including mathematics and English.

We have worked together with a range of universities across Wales and the wider UK to ensure that the new Level 3 qualifications are recognised and accepted for entry onto foundation degree and degree programmes.

For more information on the requirements to work in the health and social care sector, please refer to Social Care Wales' website: https://socialcare.wales/resources/qualification-framework-for-the-social-care-sector-in-wales



Progression across the wider sector

The Level 2 Health and Social Care: Practice (Adults) qualification is part of a larger suite of qualifications that have been designed to enable progression in the health and social care sector and to other roles in the early years and childcare sector.

Once you have completed the **Level 2 Health and Social Care: Practice (Adults)** qualification, you may decide that you would like to work with children and young people in health or in childcare. The following qualifications will help you to develop the knowledge, understanding and skills needed to work in other parts of the wider sector:

- Level 2 Health and Social Care: Core
- Level 2 Health and Social Care: Principles and Context (Adults, Children and Young People)
- Level 2 Children's Care, Play, Learning and Development: Core
- Level 2 Children's Care, Play, Learning and Development: Practice
- Level 3 Certificate and Diploma in Health and Social Care: Principles and Contexts
- Advanced GCE and Advanced Subsidiary GCE in Health and Social Care, and Childcare
- Level 3 Health and Social Care: Practice (Children and Young People)
- Level 3 Children's Care, Play, Learning and Development: Practice and Theory
- Level 3 Children's Care, Play, Learning and Development: Practice

Will employers outside of Wales recognise my qualification?

This qualification has been designed to align to the All Wales Induction Framework (AWIF) for Health and Social Care which is currently a voluntary workplace induction framework intended for use in Wales only. The content of this qualification and the All Wales Induction Framework (AWIF) for Health and Social Care represents the fundamental Level 2 knowledge and understanding essential for safe working in health and social care settings.

It is anticipated that the majority of learners will complete this qualification alongside the:

• Level 2 Health and Social Care: Core

The Core qualification is linked to key aspects of the National Occupational Standards for Health and Social Care, which are recognised by workforce regulators and sector organisations in England, Scotland and Northern Ireland as representative of the Level 2 knowledge, understanding and skills needed to work within the health and social care sector across the UK.

Funding

All of the qualifications referred to in this document are fundable in Wales, including Apprenticeships. Speak with your school, college or work-based provider about funding opportunities that may suit your needs.

How do I like to learn - what is my 'preferred' learning style?

Learning is a very individual process and so it is important that you focus on how you can learn, process information effectively and how this can support your success and progression. It is important that you learn effectively so that you can recall your new knowledge easily when needed. This is not only about performing well in your assessments, it is equally important that you can recall your knowledge when you are working directly with children and others. This qualification will enable you to develop and demonstrate your knowledge, understanding, behaviours, skills and practice within a health and social care setting.

Research suggests that most people have a preferred way of learning which can be roughly described in one or two of the following:


- 1. Doing
- 2. Thinking
- 3. Feeling
- 4. Watching

Over the years, quite a few models or theories have been developed to try and help us to recognise how we learn and what kinds of things different individuals may need to make learning easier and more successful. Two of the most popular or commonly used models are Kolb's (1984) experiential learning theory and Honey & Mumford's (1983) theory on learning styles.

Kolb's model suggests that effective learning happens in a cycle, that 'experiences' are central to the process and that most people learn using one or two types of action - feeling, thinking, watching, doing.



Kolb D.A. (1984) 'Experiential Learning experience as a source of learning and development', New Jersey: Prentice Hall Honey and Mumford built on Kolb's theory suggesting that there are four types of learning styles and that an individual's approach to learning will be heavily influenced by only one or two of these.



When the topic of 'preferred' learning styles was first introduced as a way to support effective learning, many believed that individuals only learned in a particular way and that this was relatively unchanging. Modern thinking about a 'preferred' learning style recognises that how you approach learning should not be thought of as something that is unchanging. Thinking about how you prefer to learn is a useful tool to help you to consider about how you respond differently to information depending on things like how you are feeling, your motivation and confidence, the type of environment you are in etc.

If you think about the last time you had to learn something you may see that your preferred approach fits into one, or perhaps two, of the following categories:

LEARNING STYLE	THIS MAY BE YOUR PREFERRED LEARNING STYLE IF:	YOU:	TYPES OF LEARNING METHODS THAT APPEAL
ACTIVIST	you may like to learn by doing	are enthusiastic; tend to act first, consider later; are in the here and now	brain-storming, practical experimentation, role plays, group discussion and problem-solving
PRAGMATIST	you like to know how things work or may work in the real world	tend to stand back; consider all angles; tendency to be over cautious	case studies and time to think about the practical applications of what you are learning
REFLECTOR	you like to think about what you're learning	like to try things out; will act quickly and confidently; can be impatient; effective problem solvers	spending time reading around a subject, and watching others try things out
THEORIST	you like to understand how the new learning fits into your 'working model' or 'framework' and into previous theories	are good at adapting; like to analyse to think deeply about things; are logical thinkers	models and theories, with plenty of background information

If you think about some other learning experiences that you have had, you may notice that you used a different approach because, for example, (1) you had access to different resources, (2) you were feeling confident, and (3) you were able to take your time. This is because the environment, how you are feeling emotionally, and your past experiences of learning can all impact how you may approach learning today.

Talk to your tutor/teacher/assessor/workplace mentor/employer about what makes learning easier for you and what, if any, concerns you may have about starting a new qualification or programme of study. Your tutor/teacher/assessor/workplace mentor/employer may also be able to support you to access additional support and advice, including how to recognise and better understand what different approaches to learning work best for you.